



Consolidated financial results for 1Q2021

19th May 2021

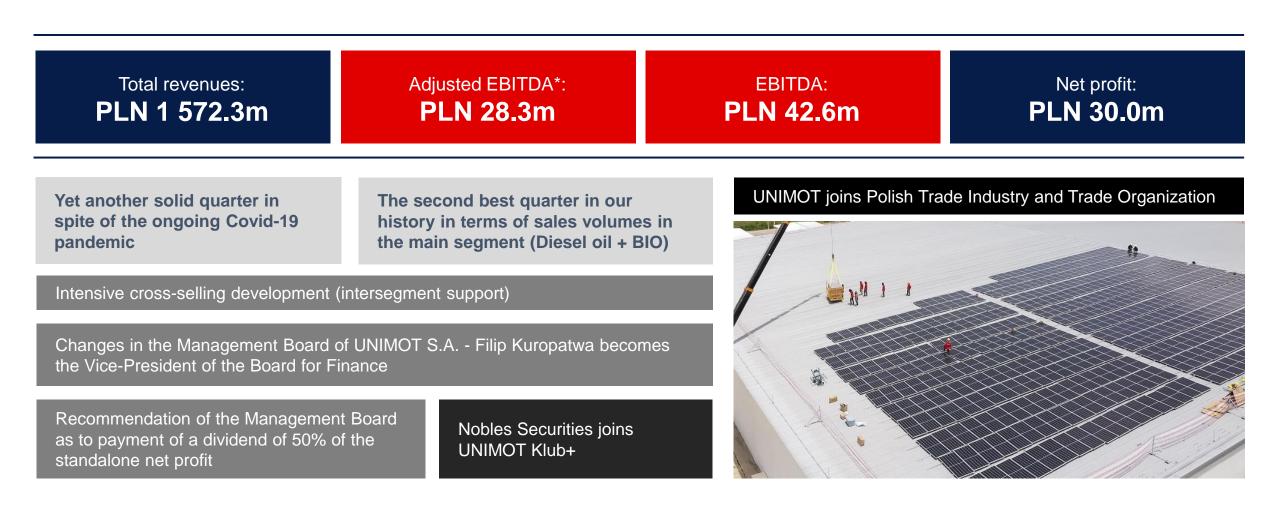




1. Most important events

- 2. UNIMOT Group financial results
- 3. Financial results divided by segments
- 4. Outlook for future quarters
- 5. Appendix





* Adjusted EBITDA = EBITDA adjusted with impact of the valuation of liquid and gas fuel stocks and stocks of other energy products, deferrals for costs and revenues associated with trade in liquid and gas fuels and other energy products as well as other one-off events

3





- Fuel sales volumes increased by 26.1% yoy
- Favorable external environment - high land bonus levels
- Petrol import started



Sales volumes dropped by 29.3% yoy as a result of unavailability of B100

 Smaller number of tender volumes accomplished



- Sales volumes increased by 18.1% yoy
- Challenging external environment (impeded access to the product and logistic difficulties in the East)
- Benefits brought by purchases from the West (maritime and railway transport)



BITUMENS.

LUBRICANTS

- Fuel sales volumes increased by 42.9% yoy
- 3 new stations in Poland and 4 in Ukraine joined the network (2 stations excluded)



- The first part of the portfolio of UEiG customers sold
- Low liquidity in the market, increase in the energy prices and in the production of energy derived from cogeneration

sources

PHOTOVOLTAICS

- 80% of shares in OKE company subscribed
- First AVIA Solar showroom in Poland opened in Żywiec
- The agreement with BlueWay signed – development of photovoltaic farm projects with the power of 28MW



Sales volumes increased by 330.6% yoy

- Approval of the tariff no. 5 for natural gas and, as a result, decrease of selling prices and increase of distribution rates
- Investments made for another large customer to be able to join us

- Lubricants sales and distribution started in Romania
 - Trade forces increased in the lubricants business, bigger focus on selected provinces in China and new distributor in Ukraine



1. Most important events

2. UNIMOT Group financial results

- 3. Financial results divided by segments
- 4. Outlook for future quarters
- 5. Appendix

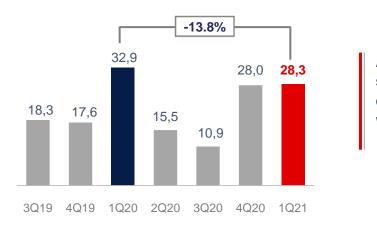
S KEY FINANCIAL DATA



Total revenues [in PLN million]

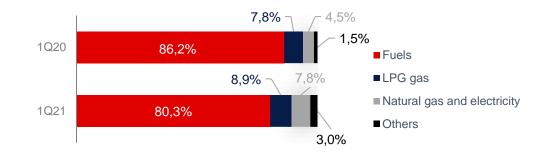
Record high quartely revenues for UNIMOT Group (despite of demanding external environment)

Adj. EBITDA* [in PLN million]

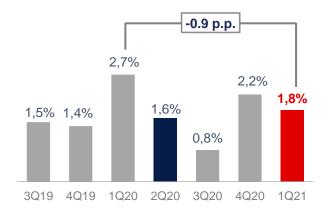


Adj. EBITDA in 1Q2021 slightly lower yoy because of a high base – 1Q2020 was extremely good

Revenues from external entities breakdown



Adj. EBITDA margin*



OVER INSTITUTE OF SOCIALLY RESPONSIBLE COMPANY

In all the areas of its operations the Group complies with the principles of professionalism and business integrity, simultaneously ensuring the quality and safety of traded products. It also diligently promotes good relations with customers, suppliers, employees, local community and investors, based on respect and mutual trust.

Minimising the negative impact on the natural environment:

- diligent execution of the National Indicative Target
- development of alternative means of transport based on electricity (investment into blinkee.city)
- entire electricity sold by UEiG is "green" electricity, which comes primarily from photovoltaic farms

Supporting local communities and young, talented persons, among others:

- Financial suport for prominent, young Poles at best American and European universities (such as: Harvard, Stanford, Yale, Oxford or Cambridge) – cooperation with the IVY Poland foundation
- developing sports interests of young persons through sponsoring the cycling club Kolejarz-Jura, Lwy AVIA Częstochowa (speedrower)
- cooperation with Czestochowa University of Technology
- support for Zawadzkie Commune 100 thousand PLN for a modern and safe playground for children in the center of Zawadzkie and for two local clubs which promote interest in sports among young people
- help in fighting the COVID-19 epidemic: purchase of quick coronavirus tests for PLN 1.5 million for Poles, purchase of 10 thousand of protective face masks for elderly people from Strzelce Opolskie district and Zawadzkie municipality, 750 items of disinfection liquids for state institutions in the Opolskie province



S INCOME STATEMENT AND MARGINS

| [in PLN million] | 1Q20 | 1Q21 | 1Q21/1Q20 |
|-------------------------------|-----------|-----------|-----------|
| Net revenues | 1 195 381 | 1 572 324 | 31.5% |
| Gross profit on sales* | 31 065 | 90 734 | 192.1% |
| Gross profit on sales margin* | 2.6% | 5.8% | 3.2 р.р. |
| Operating profit | -11 382 | 39 375 | n/a |
| Operating profit | n/a | 2.5% | n/a |
| EBITDA** | -9 861 | 42 584 | n/a |
| EBITDA margin** | n/a | 2.7% | n/a |
| Adj. EBITDA** | 32 861 | 28 311 | -13.8% |
| Adj. EBITDA margin** | 2.7% | 1.8% | -0.9 p.p. |
| Net profit | -10 616 | 30 022 | n/a |
| Net profit margin | n/a | 1.9% | n/a |
| | | | |

^{*} The item includes realised and unrealised exchange rates and assets and liabilities valuation, in this inventories

** Earnings Before Interest, Taxes, Depreciation and Amortization

*** adjusted with impact of the valuation of liquid and gas fuel stocks and stocks of other energy products, deferrals for costs and revenues associated with trade in liquid and gas fuels and other energy products as well as other one-off events

Change in historical data: The Company reclassified the valuation of financial derivatives from own sales costs to profits/losses on account of financial instruments associated with fuel trade and on account of electric energy trading activities from financial revenues

8

SEBITDA VS. ADJUSTED EBITDA



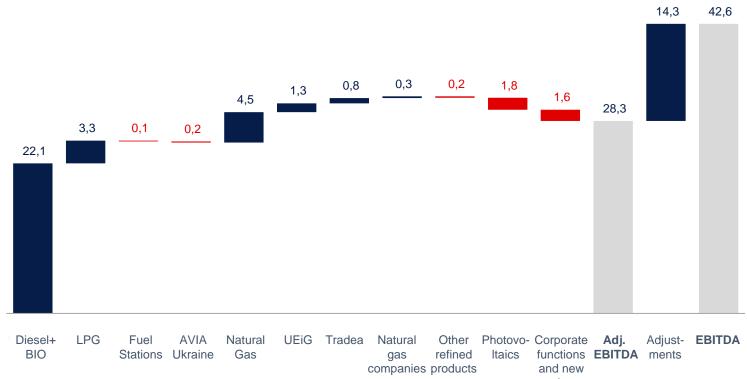
ADJUSTMENTS TO THE EBITDA IN 1Q2021:

- Impact of valuation of liquid fuel stocks:
 PLN 4 116 thousand
- Impact of moving costs over time as a result of fulfillment of the National Index Target [NCW], National Reduction Target [NCR] and maintenance of compulsory reserves: - PLN 10 157 thousand

| [in PLN milion] | 1Q19 | 2Q19 | 3Q19 | 4Q19 | 1Q20 | 2Q20 | 3Q20 | 4Q20 | 1Q21 |
|---|-------|------|-------|------|-------|-------|------|------|-------|
| EBITDA [*] | 22.9 | 14.9 | 34.4 | 17.8 | -9.9 | 26.2 | 4.4 | 37.6 | 42.6 |
| EBITDA adjusted with impact of the valuation of liquid and gas fuel stocks and stocks of other energy products. deferrals for costs and revenues associated with trade in liquid and gas fuels and other energy products as well as other one-off events | -11.8 | +1.7 | -16.0 | -0.2 | +42.7 | -10.7 | +6.4 | -9.6 | -14.3 |
| Adj. EBITDA | 11.1 | 16.7 | 18.3 | 17.6 | 32.9 | 15.5 | 10.9 | 28.0 | 28.3 |

BUSINESSES CONTRIBUTION TO ADJ. EBITDA

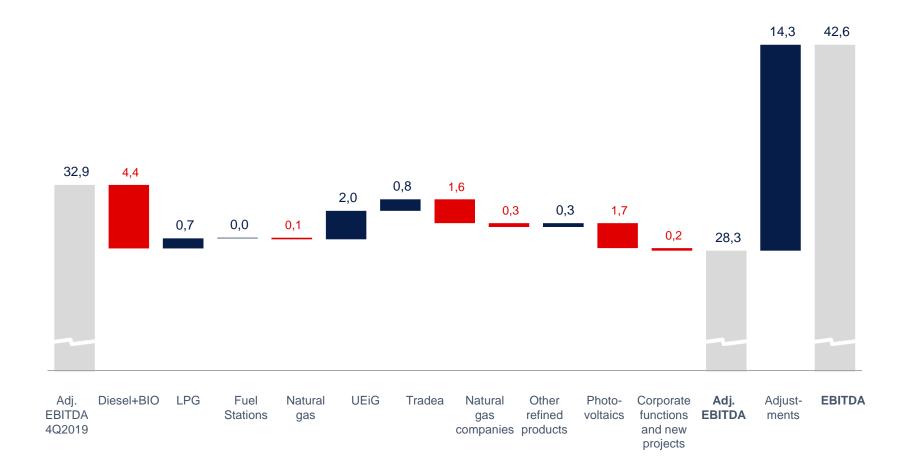
1Q21 [in PLN million]



projects

MAIN REASONS FOR LOWER CONSOLIDATED RESULTS YOY

1Q21 [in PLN milion]



SVERY GOOD MAIN FINANCIAL RATIOS

| | 2018 | 2019 | 2020 | 1Q21 LTM | GOAL 2023 |
|---|-------|-------|-------|----------|--------------|
| Financial liquidity ratio (current assets / short-term liabilities) | 1.33 | 1.45 | 1.36 | 1.31 | min 1.2 |
| Interest coverage ratio (adj. EBITDA / interest) | 3.71 | 6.92 | 15.42 | 14.81 | min. 3x |
| Equity Ratio (equity / balance sheet total) | 32.0% | 35.9% | 33.6% | 27.7% | min 20% |
| ROCE (adj. EBITDA / fixed assets – working capital) | 14.4% | 26.4% | 31.9% | 28.2% | 15.0% |
| Total net debt ratio (total liabilities - cash / assets) | 60.2% | 58.4% | 51.7% | 61.9% | - |

- The current liquidity ratio was at the level of 1.31, i.e. higher than the level assumed in the strategy
- Interest coverage rate is very high, on the level of 14.81
- The share of equity is at 27.7%, the net total debt ratio is 61.9%
- ROCE (adjusted for the effects of valuations and write-downs) is at a very high level (28.2 %) clearly above the target we are aiming for 2023 (15%)



Credit lines as of 31/03/2021

| Main banks | Total limit* | Covenants (depending on the bank) | Renewal |
|--|---------------------|--|---|
| mBank, ING Bank Śląski, Bank Millennium, PKO BP | PLN 100m USD 62m | Current liquidity ratio, net profit ratio, profit on sales ratio, EBITDA/interests, net debt ratio/EBITDA, equity to balance sheet total ratio | Main credit facilities are renewed every year. The other ones – for periods compliant with the investment schedule (natural gas infrastructure |

| [in millions] | 31/03/2021 |
|--|------------|
| Debt in total | -213 331 |
| Limit for compulsory reserves funding | 106 213 |
| Used limit for compulsory reserves funding | 82 267 |
| Current liquidity ratio | 1,3 |
| Fast liquidity ratio | 1,0 |
| Cash liquidity ratio | 0,2 |

We have sufficient credit limits and high liquidity levels. A part of our debt corresponds to a credit for compulsory reserves.

We are maintaining highest quality cooperation levels with the insurance companies: Atradius, Euler Hermes, KUKE, Coface and are provided brokerage support from Marsh Polska. Margin of liabilities due to credits, loans and other debt instruments depends on variable interest rate it refers to. Interval analysis of margins:

- WIBOR 1M margin in interval 0.9%-11%
- LIBOR 1M margin in interval 1.35% 2%
- EURIBOR 1M margin in interval 1.3% 1.35%

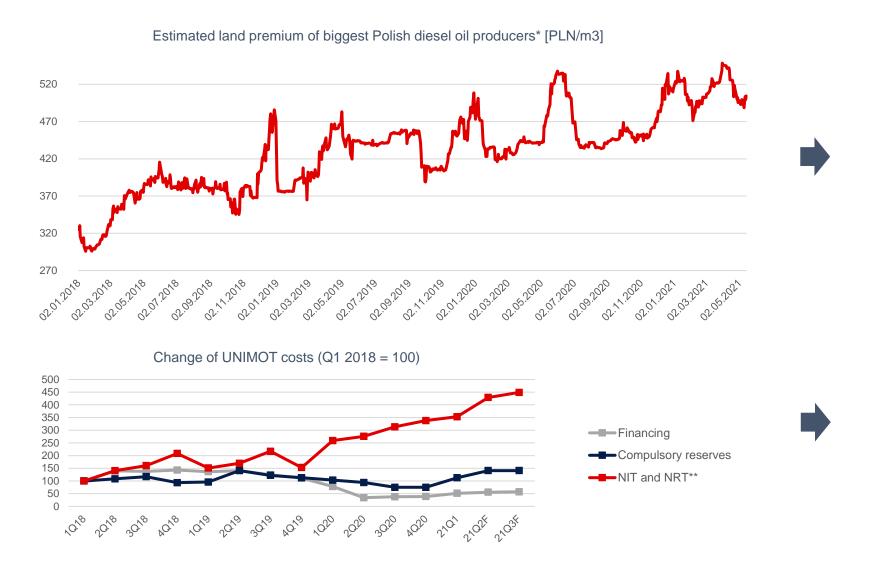


- 1. Most important events
- 2. UNIMOT Group financial results

3. Financial results divided by segments

- 4. Outlook for future quarters
- 5. Appendix

MARKET ENVIRONMENT OF DIESEL OIL



Increase of diesel consumption by 0,7% from 4.92m m³ in 1Q21 to 4.95im m³ in 1Q21 _(source: POPiHN)

Land premium needs to be perceived as a trend, not specific values

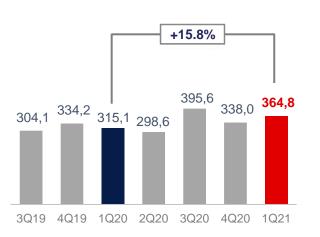
- It does not consider discounts applied by concerns (various levels depending on client and region)
- Basis for spot price: diesel blend (93% diesel and 7% bio-fuel), and real NIT fulfilment is a bit lower – analyses should also consider spread of diesel quotations and bio-fuel (FAME)

- Costs of NIT fulfilment depend on NIT levels and blending in given quarter and spread between prices of diesel and bio-diesel)
- Cost of compulsory reserve is "distributed" onto sold volumes
- Costs based on market forecasts

* Difference among diesel prices of biggest Polish producers (excluding discounts) and Platts ARA quotations (diesel prices in ARA ports); land premium ≠ UNIMOT's margin

** Costs of NRT (National Reduction Target) from 2020

OIESEL AND BIO-FUELS SEGMENT

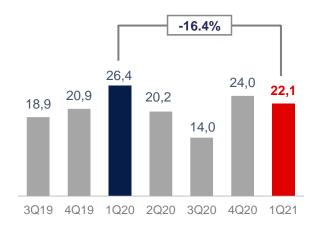


Sales volumes [thousand m3]

Total revenues [PLN million]



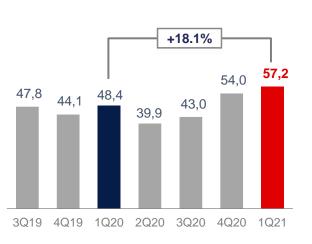
Adj. EBITDA* [PLN million]



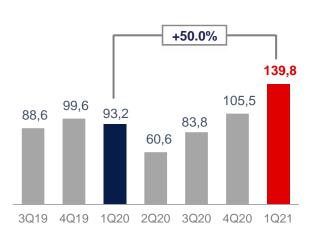
In Q1 2021 yoy volumes and diesel oil unit margins higher than assumed

- In Q1 2021 lower yoy sales volume for biofuels as a result of fewer tenders won
- Favorable external environment in diesel oil segment high land bonus levels and continuously high demand for diesel oil
- Negative external environment in the diesel oil segment in Q1 2021 a very limited B100 demand in the market





Sales volumes [thousand m3]



Total revenues [PLN million]

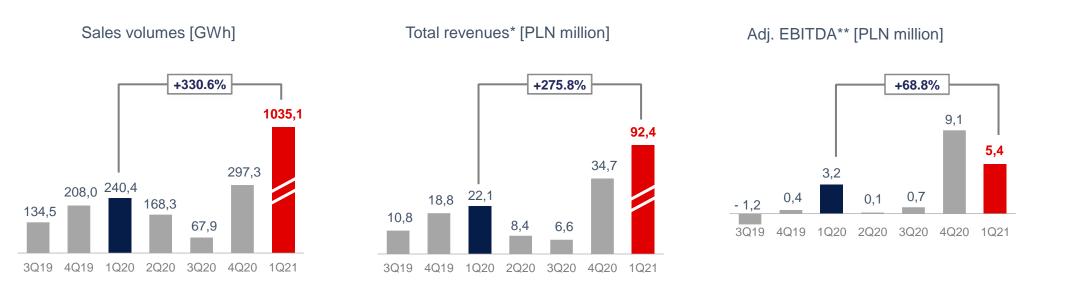
Adj. EBITDA* [PLN million]



In Q1 2021 yoy volumes higher than assumed despite the difficult market situation – mostly as a result of reduced availability of the product and logistic challenges in the East

- In Q1 2021 higher yoy revenues as a result of higher volumes and product prices
- In Q1 2021 higher yoy EBITDA, mostly as a result of importing the product from the West by rail and by the sea

SATURAL GAS SEGMENT



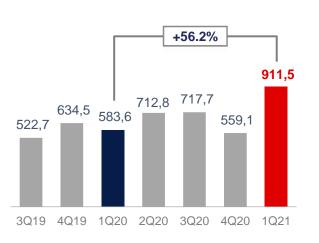
• The segment consists of the operations of gas companies (UNIMOT System and Blue LNG), sales of gas to end users by the UEiG and wholesale gas trade in UNIMOT S.A.

- In Q1 2021 yoy natural gas sales volume much higher as a result of intensified activities involving storage areas in the caverns
- In Q1 2021 much higher yoy result in gas companies as a result of a lower volume of gas sold (no consumption by the key recipient) and much higher prices of natural gas in the commodities market
- In 2020 record-breaking annual sales volumes and highest adjusted EBITDA in the history of the company

* revenues from external recipients

** adjusted in 2Q2019 and 3Q2019 with the impact of natural gas valuation, in 3Q2020 - with shifts of cavern costs

SELECTRICITY SEGMENT



Sales volumes [GWh]

Total revenues* [PLN million]

43,3

24,6

-7.9%

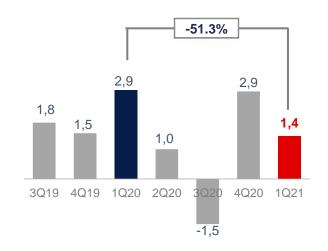
38,9 43,0

3Q19 4Q19 1Q20 2Q20 3Q20 4Q20 1Q21

39,9

36,9

EBITDA [PLN million]



• In Q1 2021 much lower yoy margins in bulk energy trade in connection with a lower variability in the market (Tradea)

68,6

In Q1 2021 similar yoy volume levels in UEiG

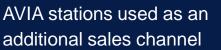
Segment – Photovoltaics

| | RESULTS |
|---|---------------------|
| AV/A Solar | Wolume* [KWp] |
| | Total revenues [PLN |
| SALES OF INSTALLATIONS FOR ENERGY PRODUCTION | EBITDA [PLN milion |

| RESULTS | 1Q21 |
|------------------------------|------|
| Wolume* [KWp] | 937 |
| Total revenues [PLN million] | 3.2 |
| EBITDA [PLN milion] | -1.8 |



AVIA stations used as an additional sales channel





Clients:

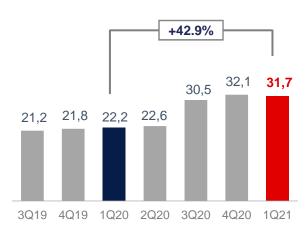
- 1. Individuals
- 2. Companies (support of the Banking Retail System partner)

AVIA Solar showroom opened in Żywiec

Development of photovoltaic farms for the purposes of both reselling them and owning powerhouses

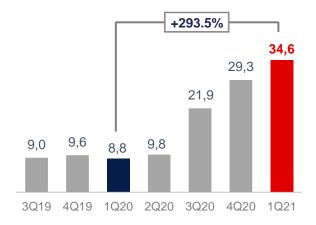


G FUEL STATIONS SEGMENT

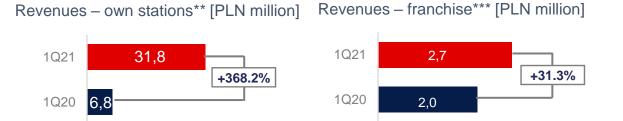


Sales volumes [million liters]

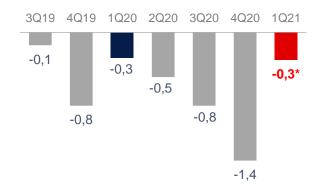
Total revenues* [PLN million]

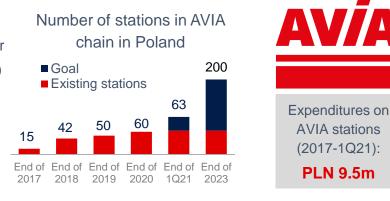


- In Q1 2021 yoy volumes increased due to bigger number of stations
- In Q1 2021 revenues increased, mostly due to a bigger number of stations and organic growth in stations held so far
- In Q1 2021 higher yoy costs for the network's development and operation costs (due to a bigger number of stations)



EBITDA [PLN million]





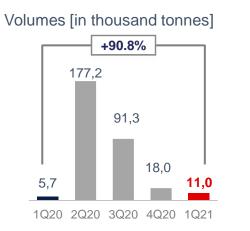
In Ukraine for the end of 1Q2021: **12 stations**

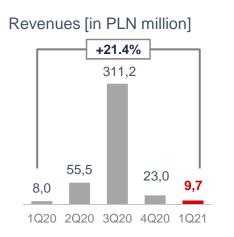
* From 1Q2021 the Group modified settlement between own stations and wholesale

** Including revenues from sales of fuels

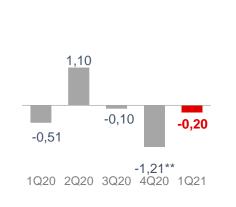
*** Excluding sales of fuels (booked in diesel+BIO segment)

OTHER REFINED PRODUCTS SEGMENT





EBITDA [in PLN million]



- The segment's results are composed of the trade of lubricants, sales of bitumen products and trade in crude oil in Q2 2020 and Q3 2020
- Bituminous products longer winter break and later start of the road construction season due to unfavorable weather conditions
- Trade in lubricants very solid quarter as a result of an increase in sales volumes in China
- After the presidential election in Belarus crude oil was not delivered from USA due to a difficult political situation



* Revenues from externat entiteis

** in Q2 2020 adjusted by influence of movements of revenues from crude oil hedging (PLN +430 thousand)



Most important events
 UNIMOT Group financial results
 Financial results divided by segments

4. Outlook for future quarters

5. Appendix

ORDERING STATE OF STATE OF STATES



- Realising effective sales in the face of challenges related to the COVID-19 epidemic and its consequences - possible drop in demand
- Benefitting from the market opportunities to get higher diesel oil margins - overhaul of the Orlen refineries and hindrances in deliveries from Belarus
- Expected further challenges resulting from the demand for biofuels and poorer quarter - increase in agricultural prices, no second generation BiO, stagnation in the restaurant sector, uncertain situation of the National Reduction Target and tenders for B100
- Progressive increase of trading volume on Nasdaq and TGE (Tradea)
 Preparations for

commencement of

PHOTOVOLTAICS

trade on CO2 market
Sales of successive parts of the portfolio of our customers - electricity and natural gas (UEiG)

 Development of sales of photovoltaic systems under own brand -AVIA Solar (UEiG) Development of photovoltaic farms for sales and for own purposes (UEiG)



LPG GAS

NATURAL GAS

- pricing policy of the main supplier with an impact on margin decrease in Q2 2021 Challenges related
- Challenges relate to logistics and commodity availability

Amendment in the

- Development of natural gas trade using caverns increase in available storage areas
- Connection of additional customers to the gas network - intensification of the process thanks to newly completed sections of the gas pipeline (gas companies)




BITUMENS.

LUBRICANTS,


CRUDE OIL

- Intensive development of the network in Poland and Ukraine focusing on the most efficient stations; opening new locations (including purchase of stations)
- Extension of the extra-fuel offer (stores, gastronomy, other services) and implementation of salessupporting projects
- Launch of fleet cards.
 - Development of lubricants sales, including entrance to new markets
 - Difficult market environment expected for lubricants increase in the product prices and freights
 - Post-pandemic reconstruction of bituminous products volumes Searching for alternative sources of deliveries
 - 24

MAIN INVESTMENT DIRECTIONS



Carrying out of RSE power projects, including photovoltaic farms (development)



Increase of the business consisting in trade in natural gas using caverns



AVIA STATIONS

Investments in the expansion of AVIA fuel stations (including acquisition of stations) **OPPOTENTIAL FOR FURTHER VALUE GROWTH**

Consolidated forecast of adjusted EBITDA [PLN million] 86,5 75,3 75,3 24,7 31,5 24,7 2017 2018 2019 2020 2021P



(thousand shares)*

| | V 2020 | VII 2020 | X 2020 | I 2021 | IV 2021 |
|----------------|-------------|-------------|-------------|-------------|-------------|
| Recommendation | Buy | Hold | Hold | Buy | Buy |
| Target Price | PLN 40.0 | PLN 45.0 | PLN 32.0 | PLN 49.0 | PLN 65.0 |



- 1. Most important events
- 2. UNIMOT Group financial results
- 3. Financial results divided by segments
- 4. Outlook for future quarters

5. Appendix



Primary goal:

Building the Group's value for the shareholders through increase of business efficiency and long-term diversification of activity. Financial security of our business activity as one of the most important values.

in 2023

ROCE*: 15%

200 of fuel stations





- Adj. EBITDA growth
- 2
- Efficiency growth



4

Business diversification





Annual dividend payment









min. 30% of UNIMOT S.A. net profit

Assumption from strategy: PLN 75m in 2023; called off according to

70% EBITDA generated beyond the diesel unit

axpected changes on the market; current forecast for 2021: PLN 75.3m





| [PLN thousand] | 31/12/2020 | 31/03/2021 | [PLN thousand] | 31/12/2020 | 31/03/2021 |
|----------------------------------|------------|------------|------------------------------------|------------|------------|
| Fixed assets, including: | | | Equity, including: | | |
| Tangible assets | 35 834 | 36 970 | Share capital | 8 198 | 8 198 |
| Intangible assets | 21 714 | 21 664 | Other capitals | 218 816 | 218 816 |
| Fixed assets in total | 148 732 | 148 404 | Total equity | 265 881 | 296 183 |
| Current assets, including: | | | Long-term liabilities, including: | | |
| | 400.005 | | loans and other debt instruments | 48 996 | 58 694 |
| Inventories | 166 695 | 239 773 | Total long-term liabilities | 52 690 | 71 747 |
| Trade and other receivables | 332 671 | 510 803 | Short-term liabilities, including: | | |
| Financial derivative instruments | 14 885 | 43 610 | overdrafts | 172 440 | 216 824 |
| Cash and cash equivalents | 116 063 | 110 471 | Total short-term liabilities | 471 764 | 699 770 |
| Total current assets | 641 603 | 919 296 | LT and ST Liabilities | 524 454 | 771 517 |
| Total assets | 790 335 | 1 067 700 | TOTAL LIABILITIES | 790 335 | 1 067 700 |

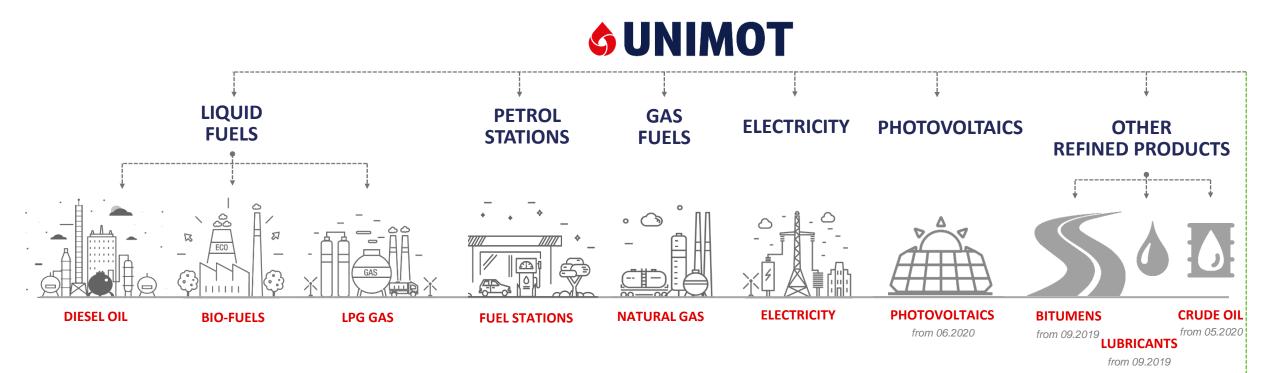
- Increase in stocks results from the higher valuation of the compulsory diesel oil stock and higher levels of operating stocks of that fuel as of the end of March 2021
- Higher receivables result from a significant increase in the sales levels of diesel oil and LPG, and launch of sales, within the area of those 2 segments, to major wholesale customers, to whom the company grants a trade credit. The amount of receivables was also affected by the growth of advance payements made for deliveries of goods as a result of a seasonal increase in fuel sales
- Higher liabilities result from a development of trade activities just like in case of higher receivables



| [PLN thousand] | 1Q20 | 1Q21 |
|---|----------|-----------|
| Operating activity cash flows | | |
| Profit before taxation | (12 805) | 38 030 |
| Adjustments by items, in this: | | |
| Amortisation | 1 518 | 3 209 |
| Net interests, transactional costs (concerning credits and loans) and dividends | 1 450 | 1 376 |
| Receivables change | 37 113 | (176 495) |
| Inventories change | 117 768 | (73 078) |
| Trade payables change | 20 868 | 153 716 |
| Net operating activity cash flows | 146 515 | (32 851) |
| Net investment activity cash flows | (189) | (4 924) |
| Net financial activity cash flows | (3 922) | (4 538) |
| Financial resources and their equivalents net of overdrafts as of 30th September | (36 022) | (106 353) |

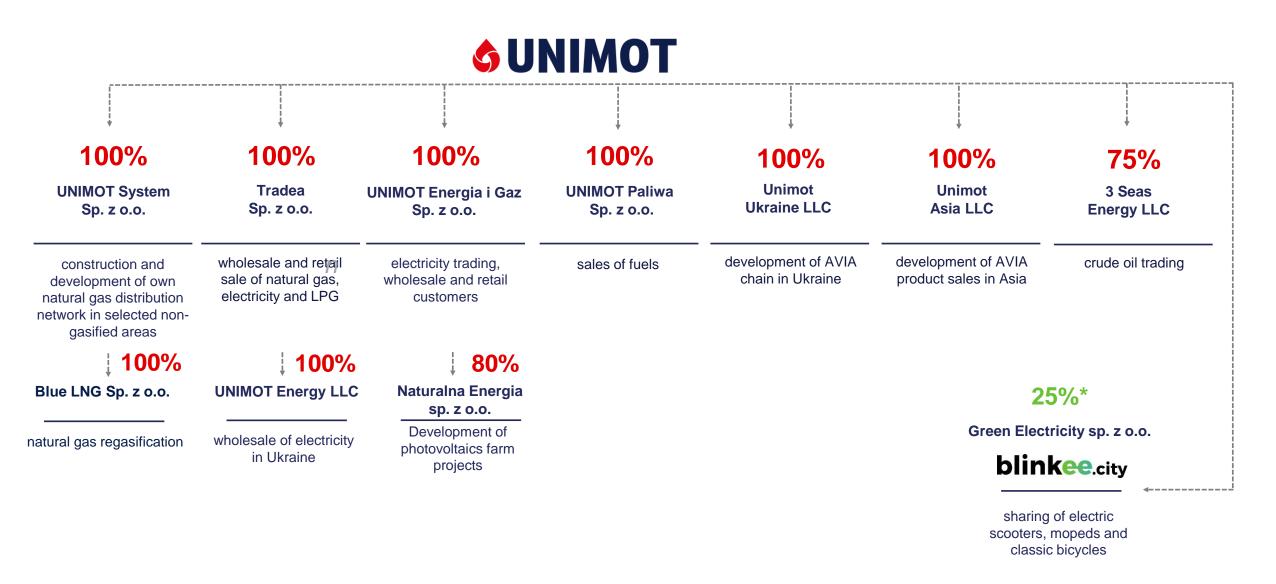
- Negative operating cash flows result first and foremost from:
 - Increase in depreciation levels, mostly as a result of new station leases and their settlement according to MSSF16
 - Payment of the income tax for 2020
 - Increase of receivables and stocks as a result of a dynamic growth of trade operations and occurrence of new customers benefitting from credit limits
- Negative investment cash flows result mostly from higher amounts of loans granted to entities from outside the group in relation to returns obtained
- Negative financial cash flows result mainly from the levels of interest paid for debt financing and payments related to financial leases





blinkee.city

STRUCTURE OF THE CAPITAL GROUP



SELECTED OPERATIONAL AND FINANCIAL DATA FOR 1Q2021 – MAIN SUBSIDIARIES

| [PLN thousand] | Tradea | UEiG | UNIMOT System |
|--------------------|---------|-------------------------|---------------|
| Volumes [MWh] | 912 932 | 35 099 Gaz 33 123 EE | 6 925 |
| Revenues | 27 005 | 21 276 | 1 240 |
| EBITDA | 873 | 202 | 96 |
| Operational profit | 835 | 32 | -155 |
| Net profit | 820 | -295 | -198 |
| Current assets | 49 963 | 20 132 | 1 713 |
| Equity | 23 248 | 12 181 | 19 589 |
| Total liabilities | 51 375 | 42 270 | 24 656 |

Solution States and NRT - CURRENT REGULATIONS

The performance obligation for NIT in 2020 (share of biofuels): **8.7%***

It is possible to decrease to the level of **7.13%** (annual settlement) using the reduction ratio (0.82)

NATIONAL INDICATIVE TARGET PERFORMANCE in 2021

- 1. Differently than in the previous years no quarterly obligation and blending settlement
- 2. An optional substitute fee (paid in return for decreasing the scope of NIT performance obligation to 5.71%, i.e. by max. 20% of the entire required NIT; does not discharge from the obligatory blending and does not narrow its scope)

The performance obligation for NRT in 2021 (average carbon footprint): **no regulations**

NATIONAL REDUCTION TARGET PERFORMANCE in 2021 – no information when

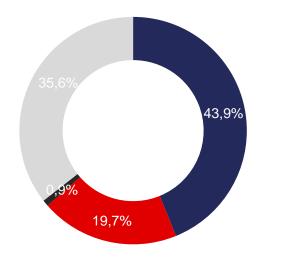
- 1. The necessity to develop a mix of the products sold (coming from import or manufacture) ensuring that the obligation is fulfilled in the perspective of one year
- 2. If the threshold is exceeded a fine is charged





| Shareholder | No. of shares | Share in capital | No. of votes | Share in votes |
|---|---------------|------------------|--------------|----------------|
| Unimot Express Sp. z o.o. | 3 593 625 | 43,84% | 3 593 625 | 42,04% |
| Zemadon Limited | 1 616 661 | 19,72% | 1 966 661 | 23,01% |
| Robert Brzozowski – Vice-President of the Board | 70 760 | 0,86% | 70 760 | 0,83% |
| Filip Kuropatwa – Vice-President of the Board | 770 | 0,01% | 770 | 0,01% |
| Others | 2 916 002 | 35,57% | 2 916 002 | 34,11% |
| Total | 8 197 818 | 100% | 8 547 818 | 100% |

Share in capital of Unimot S.A.





Robert Brzozowski - Vice-President

Others



Bio-fuels blending – physical blending of fossil fuels with biocomponents that come from processing biomass. Since 2017 bio-blending has been an obligatory element to partially fulfil the National Indicative Target.

EBITDA – Earnings Before Interest, Taxes, Depreciation and Amortization.

Adj. EBITDA – EBITDA value adjusted by single events and items of non-monetary nature (in case of UNIMOT this is e.g. valuation of reserves, relocation of costs, provisions)

Hedging – a strategy of securing against excessive fluctuations in prices of commodities, currencies or securities. UNIMOT uses hedging to secure against alterations of prices of diesel oil, natural gas, electricity and currencies (mainly USD).

Retail margin – the difference between the wholesale and retail price. As UNIMOT is developing the chain of franchise petrol stations, the retail margin is only obtained at Company's own stations

Wholesale margin – the difference between the disposal price and the price at which a product has been acquired for sale. The wholesale margin is a value that UNIMOT generates on sales of fuels net of costs related to availability of a product for sale (among others, cost of the product itself, its transport, NIT fulfilment, storage costs).

National Indicative Target (NIT) – an obligation to introduce into the market transport fuels from renewable sources (biocomponents/bio-fuels).

Emission fee – a fee in the amount of PLN 8 grosz per each litre of petrol and diesel oil imposed on entities that sell fuels in the territory of Poland. The fee is in force since 2019 and the collected resources will be destined for the newly-created Low-Emission Transport Fund.

B100 Fuel – methyl ester applied as autonomous fuel for compression ignition engines.

Platts ARA – reference prices for fuels in spot transactions collected and published daily by Platt Agency. ARA concerns places of product delivery/supply – in this case ports of Amsterdam, Rotterdam, Antwerp.

Polish Power Exchange (PPE) – a licenced entity that manages the regulated market. The subject of trading at the PPE are, among others, natural gas and electricity, which are traded by the UNIMOT Group.

Mandatory reserve – reserve of fuel maintained by entities that produce and import into the territory of Poland particular liquid fuels. These entities are obliged to maintain determined reserves of fuels that they trade so as to ensure the energy security of the country.





This presentation has been prepared by Unimot S.A. ("Company") for its shareholders, analysts, and other contractors. This presentation has been prepared solely for information and is not an offer to buy or sell or a solicitation of an offer to buy or sell any securities or instruments. This presentation is not an investment recommendation or an offer to provide any services. All efforts have been made to present the data in this presentation; however, some data are derived from external sources and have not been independently verified. No warranty or representation can be given that information in this presentation is exhaustive or true. The company holds no liability for any decisions made on the basis of any information or opinion in this presentation. Unimot S.A. informs that in order to obtain information about the Company reference should be made to periodic and current reports published in compliance with applicable provisions of Polish legislation

INVESTOR RELATIONS UNIMOT S.A. e-mail: gielda@unimot.pl







