

INFORMATION ABOUT UNIMOT

August 2018

UNIMOT is a multienergy Capital Group that offers its wholsale and retail customers fuel products (Diesel, bio-fuels, LPG), gas (natural gas, LNG) and electricity. The Group includes seven companies operaiting in the fuel and energy market.

The Parent Entity UNIMOT S.A., listed on the main market of WSE, specializes in wholesale trade of liquid fuels Diesel oil in particular.

The main task of the remaining companies of the UNIMOT Capital Group is developing the activity in natural gas and electricity sectors.

Currently, UNIMOT S.A. is entering the market of retail fuel sales, creating a franchise network of fuel staitons under the AVIA brand

Management Board



ADAM SIKORSKI President



ROBERT BRZOZOWSKI Vice President



MAREK MOROZ Vice President

Regular dividends

min. 30% net profit

recommendations to pay dividend according to the dividend policy principles

Investor Relations



gielda@unimot.pl

JOANNA SIEDLACZEK, Investor Relations Director, +48 517 169 792 PAWEŁ JAMSKI, Specialist in Financial Markets, +48 500 122 220





UNIMOT conducts operations in the scope of trading





Success factors

Strong position in the market – the biggest independent Polish fuel importer

Leading business on growing markets


Independence leading to efficiency and flexibility

Development towards further diversification

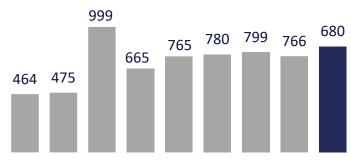
Experienced Board and the best experts

Leader in implementation friendly and cuttingedge technology

Grupa kapitałowa

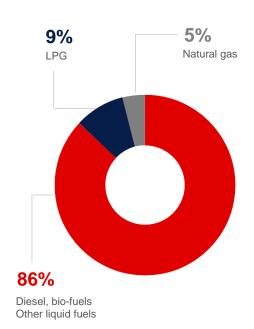


Revenues on sales

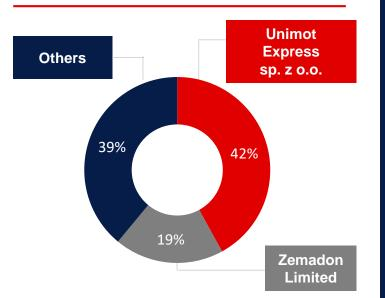


2Q16 3Q16 4Q16 1Q17 2Q17 3Q17 4Q17 1Q18 2Q18

Sales brakedown



Shareholder structure



EBITDA



* Adjusted EBITDA (by lower compulsory reserve valuation of diesel oil)

Consolidated financial results for Q1 2018 (in thousand PLN)

	H1 2018	H1 2017
Revenues on sales	1 523 699	1 419 922
EBIT	- 14 682	17 559
EBITDA	- 7 498	19 859
Gross profit/loss	40 964	65 005
Net profit/loss	- 14 429	12 100
Long-term liabilities	28 354	21 471
Short-term liabilities	489 110	321 099
Total assets	690 518	533 661
Equity	173 054	191 091

Wskaźniki rentowności

	1H2018	1H2017
ROE	-8,3%	6,3%
ROA	-2,1%	2,3%
GORSS PROFIT RATE	2,7%	4,5%
GROSS PROFITABILITY	-0,9%	1,0%
NET PROFITABILITY	-0,9	0,8%

⁼ PLN 8,4 million