

INFORMATION ABOUT UNIMOT

November 2019

UNIMOT is a multienergy Capital Group that offers its wholsale and retail customers fuel products (Diesel, bio-fuels, LPG), gas (natural gas, LNG), electricity and bitumens. The Group includes seven companiesoperaitng in the fuel and energy market.

The Parent Entity UNIMOT S.A., listed on the main market of WSE, specializes in wholesale trade of liquid fuels Diesel oil in particular.

The main task of the remaining companies of the UNIMOT Capital Group is developing the activity in natural gas and electricity sectors.

Currently, UNIMOT S.A. is entering the market of retail fuel sales, creating a franchise network of fuel staitons under the AVIA brand.

Management Board



ADAM SIKORSKI President







MAREKKIMOROZIntVice President

Dividend policy

min. 30% net profit

In case of possitive net profit - recommendations to pay dividend according to the dividend policy principles

Investor Relations

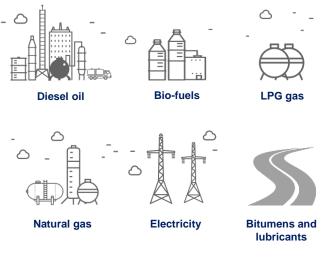
gielda@unimot.pl

JOANNA SIEDLACZEK, Investor Relations Director, +48 517 169 792 PAWEŁ JAMSKI, Specialist in Financial Markets, +48 500 122 220



OUNIMOT

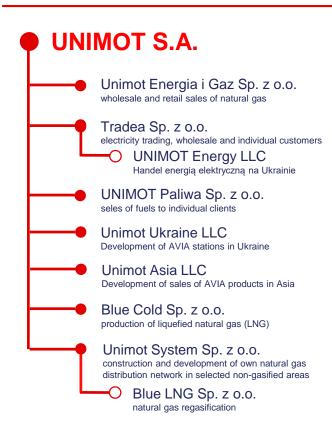
UNIMOT conducts operations in the scope of trading:



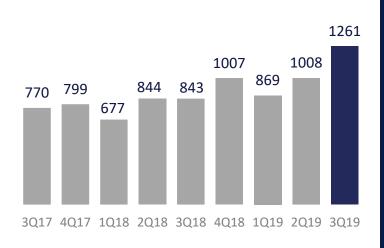
Success factors

- Strong position in the market the biggest independent Polish fuel importer
- Leading business on growing markets
- Independence leading to efficiency and flexibility
- **Development towards further diversification**
- Experienced Board and the best experts

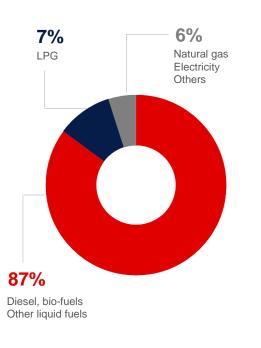
Grupa kapitałowa



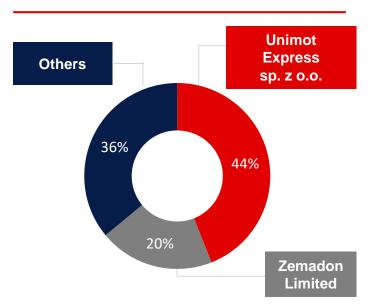
Revenues on sales [PLN million]



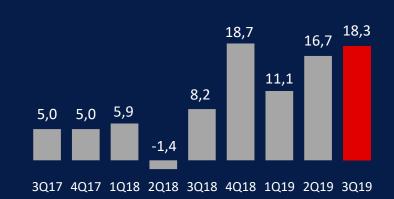
Sales brakedown in Q3 2019



Shareholders structure



Adjusted EBITDA [PLN million]



Consolidated financial results

[PLN million]

	3Q19	3Q18
Revenues on sales	1 261 429	842 660
EBIT	29 456	12 862
EBITDA	34 359	16 337
Gross profit/loss	70 098	43 014
Net profit/loss	23 816	11 386
Long-term liabilities	15 046	33 185
Short-term liabilities	547 162	412 885
Total assets	803 713	643 773
Equity	241 505	197 703

Profitability ratios

	3Q19	3Q18
ROE	9,9%	5,8%
ROA	3,0%	1,8%
GORSS MARGIN ON SALES	5,6%	5,1%
EBITDA MARGIN	2,7%	1,9%
NET MARGIN	1,9%	1,4%