

INFORMATION ABOUT UNIMOT

November 2018

UNIMOT is a multienergy Capital Group that offers its wholsale and retail customers fuel products (Diesel, bio-fuels, LPG), gas (natural gas, LNG) and electricity. The Group includes seven companies operaiting in the fuel and energy market.

The Parent Entity UNIMOT S.A., listed on the main market of WSE, specializes in wholesale trade of liquid fuels Diesel oil in particular.

The main task of the remaining companies of the UNIMOT Capital Group is developing the activity in natural gas and electricity sectors.

Currently, UNIMOT S.A. is entering the market of retail fuel sales, creating a franchise network of fuel staitons under the AVIA brand

Management Board



ADAM SIKORSKI President



ROBERT BRZOZOWSKI Vice President



MAREK MOROZ Vice President

Regular dividends

min. 30% net profit

recommendations to pay dividend according to the dividend policy principles

Investor Relations



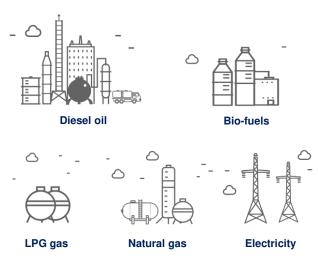
gielda@unimot.pl

JOANNA SIEDLACZEK, Investor Relations Director, +48 517 169 792 PAWEŁ JAMSKI, Specialist in Financial Markets, +48 500 122 220





UNIMOT conducts operations in the scope of trading:



Success factors

Strong position in the market – the biggest independent Polish fuel importer


Leading business on growing markets

Independence leading to efficiency and flexibility

Development towards further diversification

Experienced Board and the best experts

Grupa kapitałowa

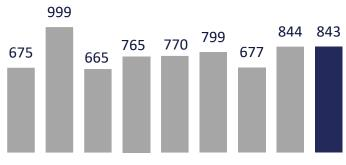


natural gas regasification

natural gas regasification

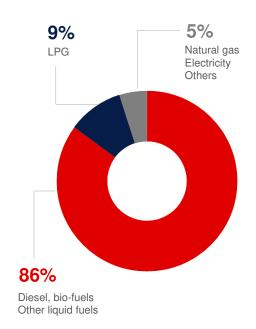
PPG Warszawa Sp. z o.o.

Revenues on sales [PLN million]

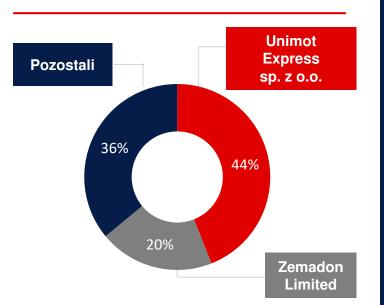


3Q16 4Q16 1Q17 2Q17 3Q17 4Q17 1Q18 2Q18 3Q18


Sales brakedown in Q3 2018



Struktura akcjonariatu



Adjusted EBITDA [PLN million]



3Q16*4Q16* 1Q17 2Q17 3Q17 4Q17 1Q18*2Q18*3Q18*

Consolidated financial results for Q1 2018 [PLN million]

	Q3 2018	Q3 2017
Revenues on sales	842 660	779 371
EBIT	10 912	14 569
EBITDA	14 483	15 894
Gross profit/loss	41 064	44 194
Net profit/loss	9 475	10 644
Long-term liabilities	31 754	14 966
Short-term liabilities	429 490	300 519
Total assets	643 773	517 220
Equity	182 529	201 735

Profitability ratios

	Q3 2018	Q3 2017
ROE	5,2%	5,3%
ROA	1,5%	2,1%
GORSS PROFIT RATE	4,9%	5,7%
GROSS PROFITABILITY	1,3%	1,7%
NET PROFITABILITY	1,1%	1,4%

^{*} Not ajdusted